

Client Update A fast thaw after a lon

March 2023

After suffering negative performance for nearly two years, China equities have rebounded sharply since early November. The government suddenly scrapped most of its pandemic restrictions and added policy support, targeting troubled sectors like property and technology. The geopolitical climate also thawed to some extent, after President Xi Jinping and US President Joe Biden met in person and expressed their willingness to improve relations.

If we look back over the past decade, the last two years presented the most difficult stretch for us as China equity investors. Our approach was put to the test as China equities were among the worst performers in global markets. But amid the widespread pessimism, we did not waver from our philosophy or process, and continued to buy high-quality companies at attractive valuations.

It was a harsh reminder of the volatility inherent in the China market, but also showed the advantages of having a long time horizon. While we had similar concerns as everyone else, such as tightening industry regulations, geopolitical tensions and China's prolonged Covid Zero policy, in our view much of the negativity was already priced in – and we believed sentiment could improve quickly once China opened up.

We also thought the structural investment themes in our portfolios remained intact. For example, we hold dominant consumer franchises and brands which should benefit as the population becomes wealthier. China's ageing population and rising spend on healthcare should support the companies providing drugs and medical services. And technology champions in niche markets should benefit from the trend towards localised production. Therefore, we were able to be contrarian and add to our high-conviction holdings – the cash levels in our portfolios decreased over this period.

RISK FACTORS

This is a financial promotion for The First Sentier China Strategy. This information is for professional clients only in the UK and Switzerland and elsewhere where lawful. Investing involves certain risks including:

885 8 1 M

- The value of investments and any income from them may go down as well as up and are not guaranteed. Investors may get back significantly less than the original amount invested.
- Currency risk: the Fund invests in assets which are denominated in other currencies; changes in exchange rates will affect the value of the Fund and could create losses. Currency control decisions made by governments could affect the value of the Fund's investments and could cause the Fund to defer or suspend redemptions of its shares.
- Single country / specific region risk: investing in a single country or specific region may be riskier than investing in a number of different countries or regions. Investing in a larger number of countries or regions helps spread risk.
- China market Risk: although China has seen rapid economic and structural development, investing there may still involve increased risks of political and governmental intervention, potentially limitations on the allocation of the Fund's capital, and legal, regulatory, economic and other risks including greater liquidity risk, restrictions on investment or transfer of assets, failed/ delayed settlement and difficulties valuing securities.
- **Concentration risk:** the Fund invests in a relatively small number of companies which may be riskier than a fund that invests in a large number of companies.
- **Smaller companies risk:** Investments in smaller companies may be riskier and more difficult to buy and sell than investments in larger companies.

For details of the firms issuing this information and any funds referred to, please see Terms and Conditions and Important Information.

For a full description of the terms of investment and the risks please see the Prospectus and Key Investor Information Document for each Fund.

If you are in any doubt as to the suitability of our funds for your investment needs, please seek investment advice.

The difficult environment also gave us a chance to deepen our understanding of the companies under our coverage and reassess our conviction. We believe the quality of a company starts with the people. We met with many of the top managers or founders at these companies and gained a better sense of their thinking and character as we observed how they were weathering the storm.

One example where our conviction increased is Shanghai Hanbell, a leading maker of screw compressors which are used in cooling and general industrial applications. The company is also an emerging player in vacuum pumps which are used in solar and semiconductor industries, among others. We were impressed after meeting the chairman, who seemed strategic, optimistic and devoted to the business. He stayed in the firm's employee dormitories in Shanghai amid the citywide lockdowns, which bolstered our confidence in his alignment. The operations seemed well run with clear budgets for each business line, and he answered our questions with candour. In an industry prone to industrial cycles, the team values steady growth and high-end products with good profitability.

Since the timing of China's reopening was unknowable, we looked for companies which took the opportunity of the downturn to streamline and focus on improving for the long term. We favoured businesses which were able to adapt according to the situation. Examples included cutting costs amid slowing sales, which we saw with home appliances maker Midea; passing through price increases from input inflation, as shown by Beijing New Building Materials with its gypsum boards; or investing in new capacity and innovation to gain market share, like in the case of pneumatic components supplier Airtac.

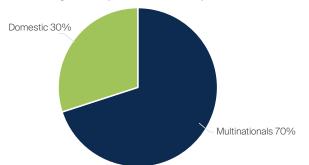
Overall, our China strategies declined slightly over the second half, though our portfolio companies were reasonably resilient during the down-market and have since rebounded strongly. This supports our view that good companies tend to hold up well under market stress and should bounce back more quickly once sentiment changes for the better.

Performance review

During the second half of 2022, healthcare companies frequently ranked among the key contributors to performance in our China strategies. These included medical device makers like Shandong Weigao and Autobio Diagnostics, drug developers like CSPC Pharmaceutical, and pharmacy retailers like Dashenlin, Laobaixing and Yifeng. While the healthcare industry has faced various policy headwinds in recent years, we have found attractive investment opportunities in some of the leading companies in these sub-sectors. We believe these companies should benefit from continued industry consolidation and growing preference for domestic over foreign products.



In-vitro diagnostics (IVD Market Share)

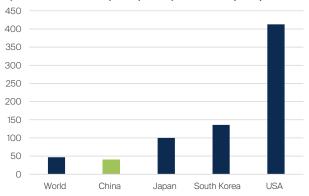


Source: Company data, FSSA Investment Managers, as of October 2022.

Another key contributor was CSPC Pharmaceutical, one of the largest drug makers in China. Despite being challenged by regulatory price cuts, we think industry leaders like CSPC can grow by more than 10% per annum, given its operational capabilities and new drugs in the pipeline. Its performance has been resilient, with core profit increasing by 10% during the first half of 2022 despite a 30% jump in research and development (R&D) spending.

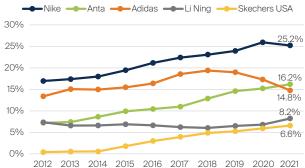
Outside of healthcare, other contributors to portfolio performance included Anta Sports and ZTO Express. Anta, a leading domestic sportswear company, had resilient sales despite headwinds from Covid-related store closures and weak consumer demand. The company has consistently invested in R&D and branding, and has been able to attract outside talent. The management seeks to grow revenue by double digits, mainly through premiumisation of the brand and gaining new customers, especially for its children's and women's wear. We believe China's sportswear sector will continue to grow over the longer term and we expect Anta to take market share from global peers like Nike and Adidas, as shown in the second chart below.

Sportswear consumption per capita in 2021 (USD)





China sportswear market share, top 5

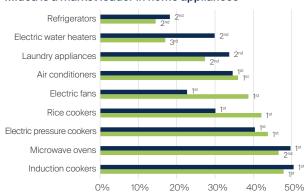


Source: Factset, Euromonitor, Nomura, J.P. Morgan, FSSA Investment Managers, as of 30 June 2022.

ZTO Express, China's largest express delivery company, benefited from rising parcel volumes and market share gains amid a weaker industry environment. We like ZTO's strong execution as well as its better service and lower costs compared to its peers. Over 90% of its parcel volume is related to e-commerce, while the company is relatively asset-light. We believe profits should grow at a decent rate in the coming years, as price competition has eased and the major operators have chosen to focus on premium services rather than volume.

On the negative side, key detractors included Midea, China Merchants Bank and Taiwan Semiconductor.

Midea, China's leading home appliances maker, was affected by sluggish demand and inventory destocking in its consumer business due to the slowing economy. However, we like the company's long-term track record and its ability to control costs when raw material prices rose. There are some concerns on overseas demand, as 40% of its sales are exports, but falling raw material prices and a weaker yuan should be supportive. With potential new areas of growth (like its robotics business, Kuka), we believe the stock looks attractive on a three to five year horizon. We added to our position during the pullback.



Midea is a market leader in home appliances

Online share and ranking

Source: FactSet, Midea Annual Report 2021, FSSA Investment Managers. As at 30 June 2022

China Merchants Bank (CMB) declined after the bank's president was suddenly removed in April, and was revealed to be under investigation by the government's anti-graft agency. Meanwhile, China's property market slowdown fuelled concerns on mortgage repayments and bank stocks in general.

We added to our holdings at attractive valuations, as we believed the negative market reaction was overdone. The bank has a strong culture and franchise which should mitigate the risks inherent to management changes. More recently, the government has announced measures to support property developers, with banks such as CMB rebounding as a result.

Taiwan Semiconductor (TSMC), the world's largest dedicated contract chip manufacturer with more than 50% market share, fell on concerns about a semiconductor down-cycle and geopolitics. We had previously trimmed our position as we were concerned about oversupply (TSMC had raised its annual capex 10-fold in 10 years, from USD 3bn to USD 30bn). While it's difficult to predict a bottom for the chips cycle, we think the long-term structural growth trend for semiconductors remains valid in light of the ongoing tech-intensification we see around us.

On the other hand, we think geopolitical issues are likely to persist. The key is how TSMC positions itself in the long run. It manufactures mainly in Taiwan, and its employees and management are mostly all Taiwanese, but the US and China are its largest customers, so it is in a difficult position. Recently TSMC has been building plants in the US, which should help the supply of advanced chips to Western customers.

What we bought and sold

New purchases over the second half of 2022 included Boya Bio-Pharmaceutical, a plasma products business with 29% held by China Resources Group (via CR Pharmaceutical). Incorporated in 1993 and listed in 2012, it went on to acquire a number of generic drug, active pharmaceutical ingredient (API) and distribution companies.

Compared to its peers, the company is highly profitable due to its balanced revenue mix and centralised production. After China Resources (CR) Group took control in 2021, we expected further volume growth and efficiency improvement. The company targets to increase its collection stations from 14 to more than 30 by 2025, as well as benefit from organic growth from its existing stations.

We believe CR Group's involvement will help to improve the governance, by introducing employee share ownership plans (ESOPs) for management, disposing of the non-plasma businesses and assisting with obtaining government approvals for new plasma collection stations.



Across our China strategies, we added more broadly to Netease, the second-largest gaming company in China. The company has gradually developed a portfolio of midsized games with high user stickiness and longevity, and has a strong pipeline that should support decent growth prospects. Internet stocks had weakened on concerns about the regulatory environment, which we saw as a buying opportunity given our long-term outlook, while the recent resumption of new gaming licenses is a positive sign of normalisation.

With a long track record and impressive returns over the past 20 years, we like the company's strong alignment and mind-set for returning value to shareholders. Over the past 15 years, it achieved 20% compound annual growth rate (CAGR) for its earnings per share (EPS), while book value per share plus dividends per share (BVPS + DPS) grew by 30% CAGR without any major acquisitions. It also has the highest insider ownership among all internet companies globally, with a relatively pristine structure (no dual-class shares, no connected-party transactions, no outside businesses owned by the chairman and no major insider selling).

We think these unique features are due to its founder William Ding, who founded the company in 1997 at age 26. He has a strong interest in products like gaming and music, and seeks to offer the best products to customers. He is also more prudent than many of his peers, and is willing to spend decades to fine-tune a game. This philosophy of focusing on products rather than near-term market share has helped Netease build a strong product portfolio which generates recurring revenue over the long term.

We also added more broadly to H World (formerly Huazhu Group), a multi-brand hotel group in China. We like the alignment with its reputable and entrepreneurial founder, and its track record of building brand leaders in different market segments. The company stands out in a fragmented industry, and as the second largest player we think H World will benefit from the likely consolidation.

The founder Mr Ji was an industry outsider with no formal hotel experience, which allowed him to start the company in 2007 with a fresh perspective. He went against the norms by foregoing unnecessary facilities which were costly and unproductive, such as ballrooms, restaurants, large lobbies and pools. Instead, he focused on the elements which he thought were most important for customers, namely the location, hygiene and sleep quality of the hotels. By doing so, he offered a superior accommodation experience at a lower price to customers.

His prior experience in the internet industry also carried over to H World in the form of leading technology innovations and efficiency, with automated check-in systems, real-time pricing changes and delivery robots. These resulted in the lowest staff-to-room cost ratio in the industry. Under his leadership, the company also launched a paid loyalty membership system, which increased the switching cost for customers while simultaneously lowering the firm's reliance on third-party traffic. H World's membership system is known to be the best in the industry, which combined with their growing hotel network has also resulted in network effects for the company.

While the hotel industry has historically been cyclical and asset heavy, this is shifting as the market consolidates and hotel groups increase scale via franchising. The company has an asset-light approach to growth, which features high margins and is cash generative. As China's economy continues to shift towards domestic consumption, we expect branded hotels to gain market share and benefit from the growing travel and leisure spend.

In terms of key divestments, we sold Alibaba Group on concerns about tightening regulations and increasing competition from the likes of Tencent, JD.com and Meituan. As e-commerce penetration has reached a high level and more internet players entered with different formats, Alibaba struggled to maintain its growth and lost market share. We were disappointed as the management was slow to react to the aggressive encroachments and the company's centralised support structure was inefficient in dealing with these changes. After we sold Alibaba, we used the funds to add to our other internet holdings such as Meituan, JD.com and Netease.

Outlook

As Covid Zero draws to a close, we are mindful about not getting swept up in the market's newfound optimism for China stocks, and are treading more cautiously compared to 6-12 months ago. There are still risks to bear in mind, such as high inflation globally which could mean higherfor-longer interest rates. Geopolitics will continue to be an overhang, given China's historical relationship with the West, as well as unresolved issues like the Russia-Ukraine war and mainland China's relationship with Taiwan. And Western economies are slowing, as seen in weaker demand for Chinese exports in recent months.

On the other hand, despite the sharp rally in recent months, valuations in China are still reasonable, as shown in the charts below. Chinese companies are exposed to different cycles compared to those in the West and China's economy will need time to recover as pent-up demand is released. As such, we favour those with more exposure to the domestic economy, such as dominant consumer franchises, healthcare companies and technology leaders. As the China market is likely to remain volatile, we continue to focus on high-quality companies with strong franchises, balance sheets and management teams.





After the recent rally, valuations in China are still reasonable







Source: Company data retrieved from company annual reports or other such investor reports. Financial metrics and valuations are from FactSet and Bloomberg. As at February 2023 or otherwise noted.

Important Information

This material is for general information purposes only. It does not constitute investment or financial advice and does not take into account any specific investment objectives, financial situation or needs. This is not an offer to provide asset management services, is not a recommendation or an offer or solicitation to buy, hold or sell any security or to execute any agreement for portfolio management or investment advisory services and this material has not been prepared in connection with any such offer. Before making any investment decision you should conduct your own due diligence and consider your individual investment needs, objectives and financial situation and read the relevant offering documents for details including the risk factors disclosure. Any person who acts upon, or changes their investment position in reliance on, the information contained in these materials does so entirely at their own risk.

We have taken reasonable care to ensure that this material is accurate, current, and complete and fit for its intended purpose and audience as at the date of publication but the information contained in the material may be subject to change thereafter without notice. No assurance is given or liability accepted regarding the accuracy, validity or completeness of this material . To the extent this material contains any expression of opinion or forward-looking statements, such opinions and statements are based on assumptions, matters and sources believed to be true and reliable at the time of publication only. This material reflects the views of the individual writers only. Those views may change, may not prove to be valid and may not reflect the views of everyone at First Sentier Investors.

Past performance is not indicative of future performance. All investment involves risks and the value of investments and the income from them may go down as well as up and you may not get back your original investment. Actual outcomes or results may differ materially from those discussed. Readers must not place undue reliance on forward-looking statements as there is no certainty that conditions current at the time of publication will continue.

References to specific securities (if any) are included for the purpose of illustration only and should not be construed as a recommendation to buy or sell the same. Any securities referenced may or may not form part of the holdings of First Sentier Investors' portfolios at a certain point in time, and the holdings may change over time.

References to comparative benchmarks or indices (if any) are for illustrative and comparison purposes only, may not be available for direct investment, are unmanaged, assume reinvestment of income, and have limitations when used for comparison or other purposes because they may have volatility, credit, or other material characteristics (such as number and types of securities) that are different from the funds managed by First Sentier Investors.

Selling restrictions

Not all First Sentier Investors products are available in all jurisdictions.

This material is neither directed at nor intended to be accessed by persons resident in, or citizens of any country, or types or categories of individual where to allow such access would be unlawful or where it would require any registration, filing, application for any licence or approval or other steps to be taken by First Sentier Investors in order to comply with local laws or regulatory requirements in such country.

This material is intended for 'professional clients' (as defined by the UK Financial Conduct Authority, or under MiFID II), 'wholesale clients' (as defined under the Corporations Act 2001 (Cth) or Financial Markets Conduct Act 2013 (New Zealand) and 'professional' and 'institutional' investors as may be defined in the jurisdiction in which the material is received, including Hong Kong, Singapore and the United States, and should not be relied upon by or be passed to other persons.

The First Sentier Investors funds referenced in these materials are not registered for sale in the United States and this document is not an offer for sale of funds to US persons (as such term is used in Regulation S promulgated under the 1933 Act). Fund-specific information has been provided to illustrate First Sentier Investors' expertise in the strategy. Differences between fund-specific constraints or fees and those of a similarly managed mandate would affect performance results.

About First Sentier Investors

References to 'we', 'us' or 'our' are references to First Sentier Investors, a global asset management business which is ultimately owned by Mitsubishi UFJ Financial Group (**MUFG**). Certain of our investment teams operate under the trading names FSSA Investment Managers, Stewart Investors and Realindex Investments, all of which are part of the First Sentier Investors group.

This material may not be copied or reproduced in whole or in part, and in any form or by any means circulated without the prior written consent of First Sentier Investors.

We communicate and conduct business through different legal entities in different locations. This material is communicated in:^[1]

- United Kingdom by First Sentier Investors (UK) Funds Limited, authorised and regulated by the Financial Conduct Authority (reg. no. 2294743; reg office Finsbury Circus House, 15 Finsbury Circus, London EC2M 7EB).
- Other jurisdictions, where this document may lawfully be issued, by First Sentier Investors International IM Limited, authorised and regulated in the UK by the Financial Conduct Authority (FCA ref no. 122512; Registered office: 23 St. Andrew Square, Edinburgh, EH2 1BB; Company no. SC079063).

To the extent permitted by law, MUFG and its subsidiaries are not liable for any loss or damage as a result of reliance on any statement or information contained in this document. Neither MUFG nor any of its subsidiaries guarantee the performance of any investment products referred to in this document or the repayment of capital. Any investments referred to are not deposits or other liabilities of MUFG or its subsidiaries, and are subject to investment risk, including loss of income and capital invested.

© First Sentier Investors Group

^[1] If the materials will be made available in other locations, seek advice from Regulatory Compliance.

